

www.nshealth.ca

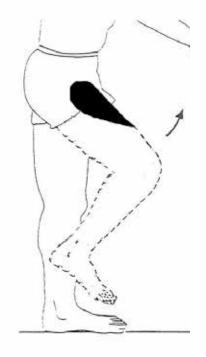
2021

## **Standing Leg Exercises**

Do these exercises at least 3 times a day.

Standing and holding on to a counter or sink:

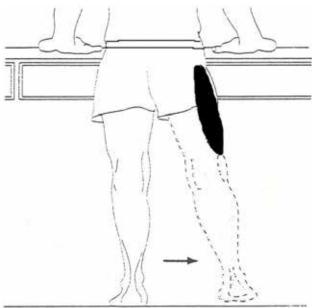
1. Hip and knee flexion



- Stand up straight.
- Lift your knee upwards.
- Do not lean forward.
- Hold for 5 seconds.
- You should feel the muscle on the front of your hip working.
- Relax and repeat 10 times.

If you have had a hip replacement, **do not** bend your hip past 90 degrees for the first 8 weeks.

## 2. Abduction

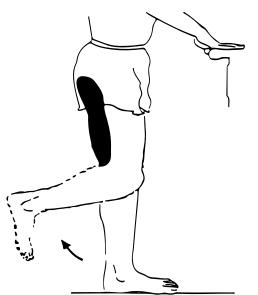


- Stand up straight.
- Lift your leg out towards the side.
- Do not lean to either side.
- Hold for 5 seconds.
- You should feel the muscles on the side of your thigh and hip working.
- Relax and repeat 10 times.

## 3. Hip extension



4. Knee flexion



- Stand up straight.
- Lift your leg behind you while keeping your knee straight.
- Do not lean forward.
- Hold for 5 seconds.
- You should feel the muscles on the side of your thigh and your buttocks (bum) working.
- Relax and repeat 10 times.
- Stand up straight.
- Bend your knee by bringing your heel toward your buttocks.
- Do not move your hip.
- Hold for 5 seconds.
- You should feel the muscle on the back of your thigh working.
- You may feel a stretch on the front of your thigh.
- Relax and repeat 10 times.

## Looking for more health information?

Find this pamphlet and all our patient resources here: http://library.nshealth.ca/PatientEducation
Contact your local public library for books, videos, magazines, and other resources.
For more information, go to http://library.novascotia.ca
Connect with a registered nurse in Nova Scotia any time: call 811 or visit https://811.novascotia.ca
Learn about other programs and services in your community: call 211 or visit http://ns.211.ca

Nova Scotia Health promotes a smoke-free, vape-free, and scent-free environment. Please do not use perfumed products. Thank you! www.nshealth.ca

> Prepared by: Physiotherapy Designed by: Nova Scotia Health Library Services

The information in this handout is for informational and educational purposes only. The information is not intended to be and does not constitute health care or medical advice. If you have any questions, please ask your health care provider.